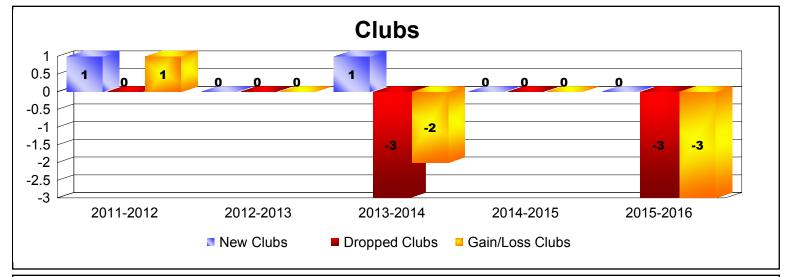
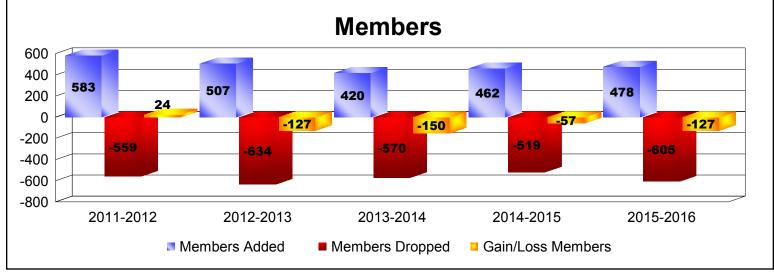
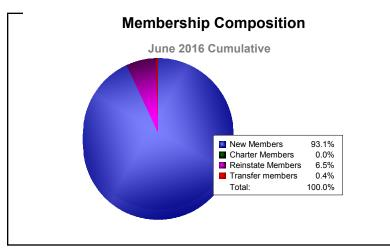
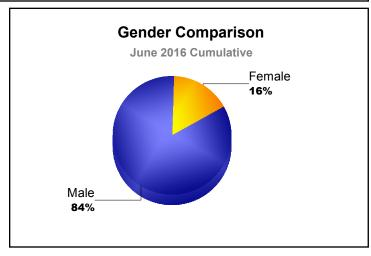
District 354 E As of June 2016 Cumulative

Year	New Clubs	Dropped Clubs	Gain/ Loss Clubs	New Members	Charter Members	Reinstate Members	Transfer Members	Total Member Added	Total Members Dropped	Gain/ Loss Members
2011-2012	1	0	1	531	35	15	2	583	-559	24
2012-2013	0	0	0	494	1	10	2	507	-634	-127
2013-2014	1	-3	-2	361	42	15	2	420	-570	-150
2014-2015	0	0	0	447	5	9	1	462	-519	-57
2015-2016	0	-3	-3	445	0	31	2	478	-605	-127
Average	0	-1	-1	456	17	16	2	490	-577	-87









MBR0065 Page 1 of 1 9/15/2016 10:43:58AM